

Series DS2

Cat No DS2 - 02 - 10 - B

MANUALLY OPERATED VALVE - NPT 1/4 (G1/4)

Features

- Compact size
- □ Suitable for panel mounting
- Mounting provision for individual unit

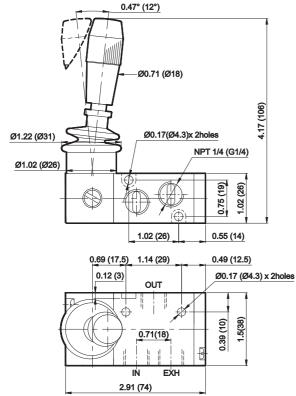


Technical Specifications

Model	DS2		
Туре	3/2 5/2 & 5/3		
Design	Spool t	уре	
Port Size	Inlet, Outlet, Exhaust - NPT 1/4 (G1/4) Inlet, Outlet - NPT 1/4 (G1/4) Exhaust - NPT 1/8 (G1/8)		
Medium	Compressed air - Dry, filtered, lubricated		
Max. Working Pressure in psi (bar)	145 (10)		
Recommended oil for lubrication	ISO VG32 (Servo system 32)		
Ambient / Medium temperature	41° - 140° F (5° - 60° C)		
Flow rate in scfm (NI/min) [@]	42 (1200)		
Materials of construction	Aluminium, Nitrile, Brass, Acetal		

[@] Supply pressure 87 psi (6 bar), Pressure drop $\Delta p = 14.5$ psi (1bar)

3 / 2 Hand lever operated valve with spring return







1 - Inlet, 2 - Outlet, 3 - Exhaust

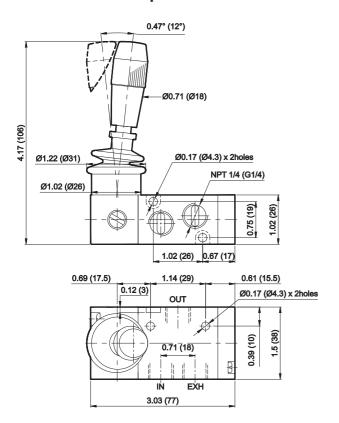
Ordering	NPT	DS235HR91	DS245HR91	
No	G	(DS235HR61)	(DS245HR61)	
Туре)	Normally open	Normally closed	
Symbol		======================================	2 13	



Series DS2

Cat No DS2 - 02 - 10 - B

3 / 2 Hand lever operated valve with detent

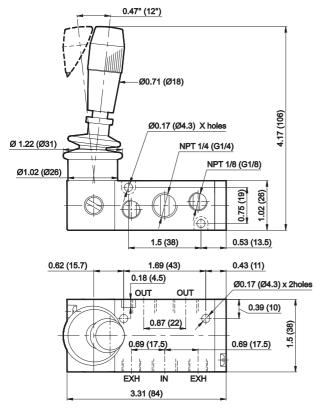




1 - Inlet, 2 - Outlet, 3 - Exhaust

Ordering	NPT	DS235HD91	DS245HD91
No	G	(DS235HD61)	(DS245HD61)
Туре		Normally open	Normally closed
Symbol		2	2

5 / 2 Hand lever operated valve with spring return





1 - Inlet, 2,4 - Outlet, 3,5 - Exhaust

	•	
Ordering	NPT	DS255HR91
No	G	(DS255HR61)
Symbol		\$\frac{4 2}{513} \text{w}

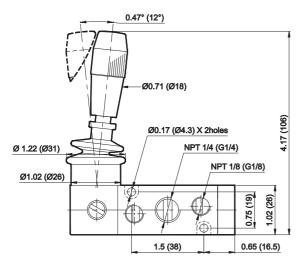
Note: All the dimensions are in Inch (mm)



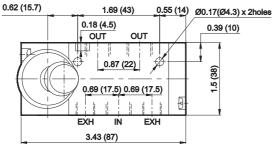
Series DS2

Cat No DS2 - 02 - 10 - B

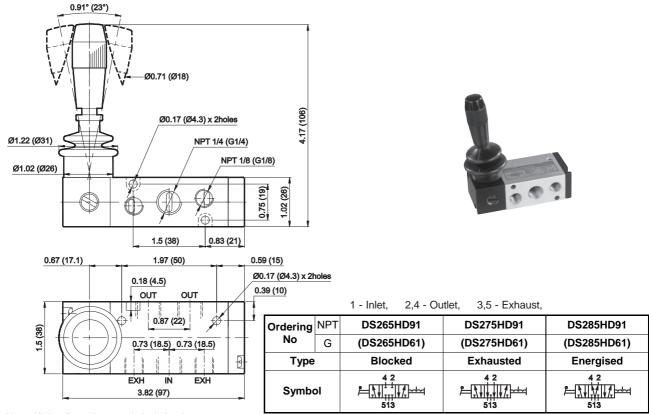
5 / 2 Hand lever operated valve with detent







5 / 3 Hand lever operated valve with detent



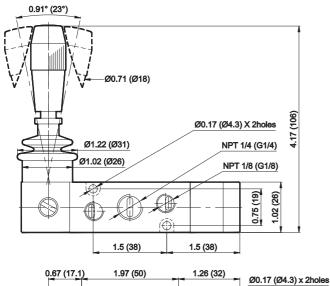
Note: All the dimensions are in Inch (mm)



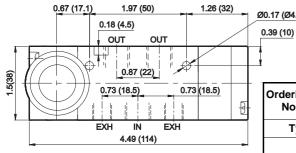
Series DS2

Cat No DS2 - 02 - 10 - B

5 / 3 Hand lever operated valve with spring centered



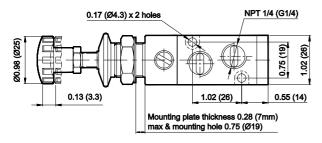


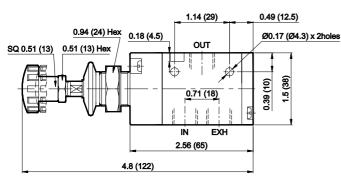


1 - Inlet, 2,4 - Outlet, 3,5 - Exhaust

Symbol		4 2 	4 2 513	4 2 2 513
Туре		Blocked	Exhausted	Energised
No	G	(DS265HC61)	(DS275HC61)	(DS285HC61)
Ordering	NPT	DS265HC91	DS275HC91	DS285HC91

3 / 2 Push Pull operated valve with spring return







1 - Inlet, 2 - Outlet, 3 - Exhaust

Ordering	NPT	DS235PR91	DS245PR91	
No	G	(DS235PR61)	(DS245PR61)	
Туре		Normally open	Normally closed	
Symbol		□ <u>1</u> w	2 13	

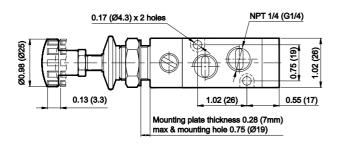
Note: All the dimensions are in Inch (mm)



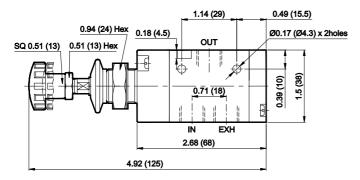
Series DS2

Cat No DS2 - 02 - 10 - B

3 / 2 Push Pull operated valve with detent



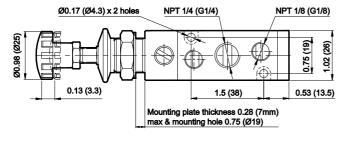


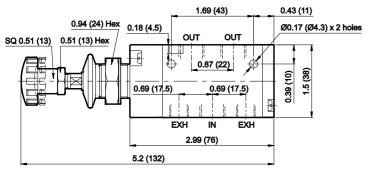


1 - Inlet, 2 - Outlet, 3 - Exhaust

Ordering NPT		DS235PD91	DS245PD91	
No	G	(DS235PD61)	(DS245PD61)	
Туре		Normally open	Normally closed	
Symbol		13 2 13	2 13	

5 / 2 Push Pull operated valve with spring return







1 - Inlet, 2,4 - Outlet, 3,5 - Exhaust

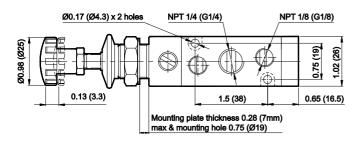
i illot, 2,1 Odtot, 0,0 Exilad		
Ordering	NPT	DS255PR91
No	G	(DS255PR61)
Symbol		4 2 513



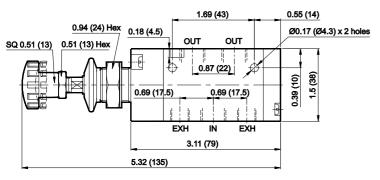
Series DS2

Cat No DS2 - 02 - 10 - B

5 / 2 Push Pull operated valve with detent







1 - Inlet,	2,4 -	Outlet, 3,5 - Exhaust
Ordering	NPT	DS255PD91
No	G	(DS255PD61)
Symbol		4 2 513

How to Order

While ordering valve, mention the ordering number given in the corresponding tables.